WORLD MARKET® Assembly Instructions

AUGUSTUS LIBRARY SHELVING

SKU-460705



THANK YOU FOR YOUR PURCHASE. IF YOU HAVE ANY QUESTIONS PERTAINING TO THE ASSEMBLY OF THIS FURNITURE PIECE, PLEASE CONTACT THE NEAREST WORLD MARKET STORE. IF YOU ARE NOT NEAR A STORE, PLEASE CALL OUR CUSTOMER SERVICE CALL CENTER TOLL FREE AT 877- 967-5362 FOR ASSISTANCE.

ALL PRODUCTS SOLD AT WORLD MARKET ARE NOT FOR COMMERCIAL USE AND ARE INTENDED FOR RESIDENTIAL USE ONLY

Component List

LABEL		DESCRIPTION	QTY		
A		Top Panel	1		
В	···	Bottom Panel	1		
C	· · · · · · · · · · · · · · · · · · ·	Left Side Panel	1		
D		Center Panel	1		
E	···· ··· ··· ··· ··· ··· ··· ··· ··· ·	Right Side Panel	1		
F		Fixed Shelf	2		
G		Adjustable Shelf	8		
Н		Back Panel	2		
Ι		Side Support For Metal Bar	2		
J	EO	Center Support For Metal Bar	1		
К		Metal Bar	1		
		l	I		

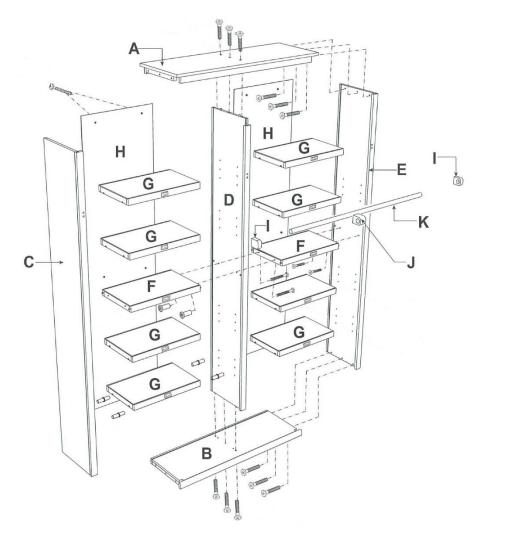
Hardware List					
LABEL		DESCRIPTION	QTY		
H-1		KD. Screw (SHORT) M6x30mm.	26		
H-2		KD. Screw (LONG) M6x45mm.	2		
Н-3	()-aaaaaa.()	Wood Screw 20mm.	8		
H-4	\bigcirc	Wood Plug D.14x 7mm.	6		
Н-5		Metal Shelf Pin D.6x 20mm.	32		
H-6	0	Sleeve Shelf M6	2		

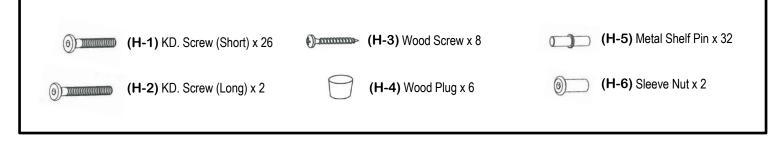
Tool List

LABEL		DESCRIPTION	QTY
T-1		Hex Wrench	1
	(NOT PROVIDED)	Phillips Screwdriver	

Assembly Preparation

Before Beginning:





Assembly Preparation

Before Beginning:

- Unpack all hardware bags and components to ensure you have all parts-
- Read instructions, cover to cover-
 - Have 2 adults on hand for assembly-
- Do not assemble on flooring or carpet-
- **A**
- Assemble on a clean non-marring surface (packing foam)-



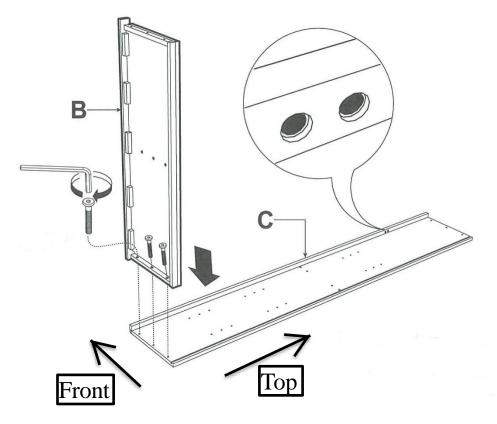
- Save all packaging until finished-
- In case of missing parts, please contact your nearest World Market store or call our customer service call center at call 1-877-967-5362.



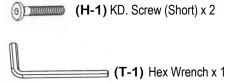
Note the orientation of the front/back and top/bottom of each component. This is the back view of the assembly.

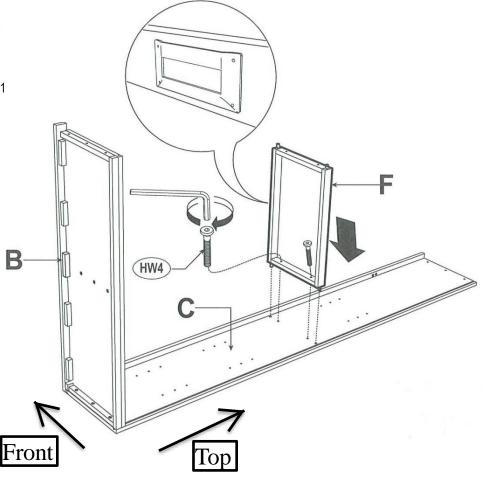
(H-1) KD. Screw (Short) x 3

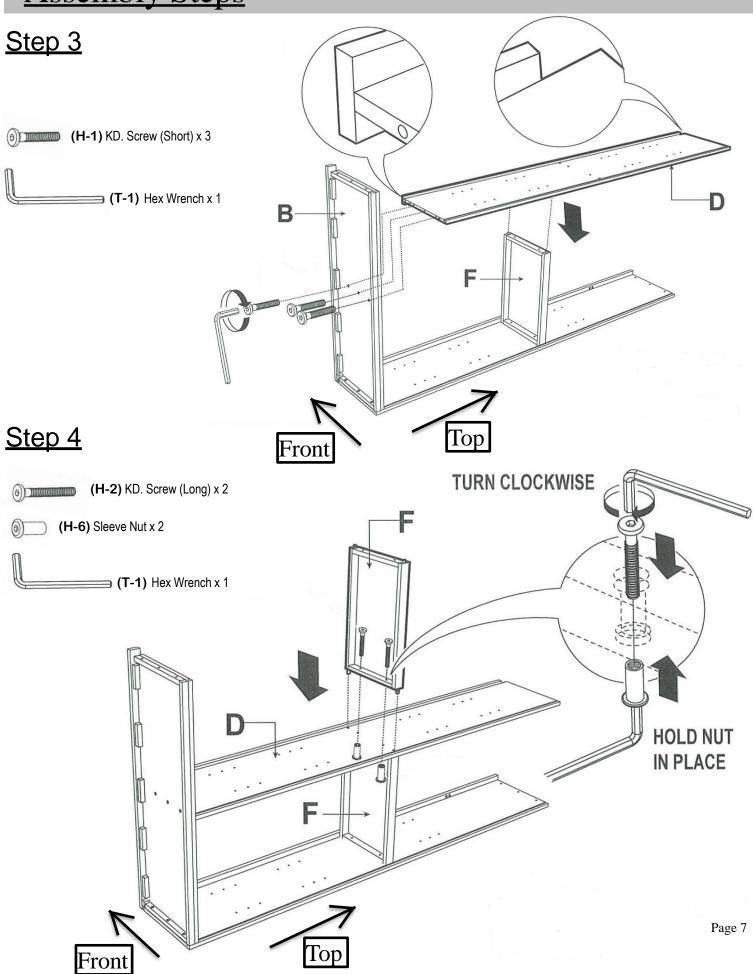
⇒ (T-1) Hex Wrench x 1

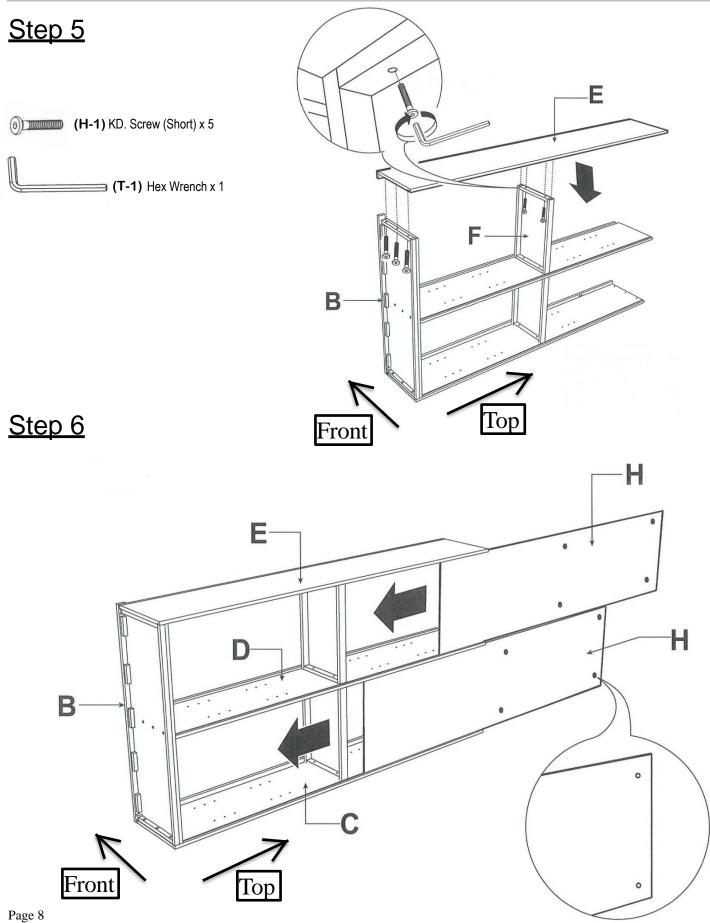


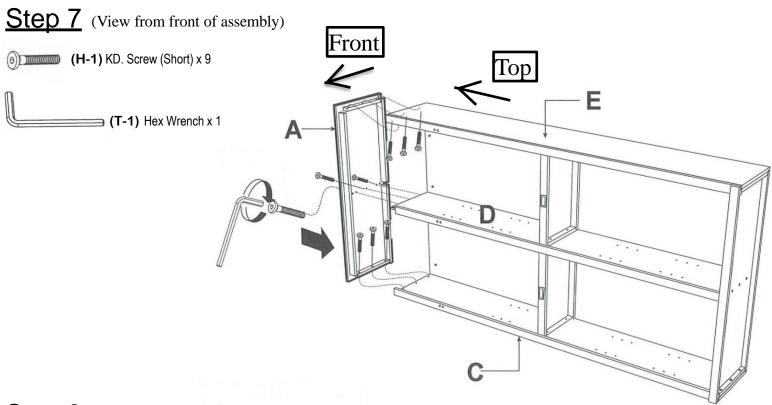
<u>Step 2</u>

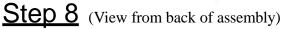










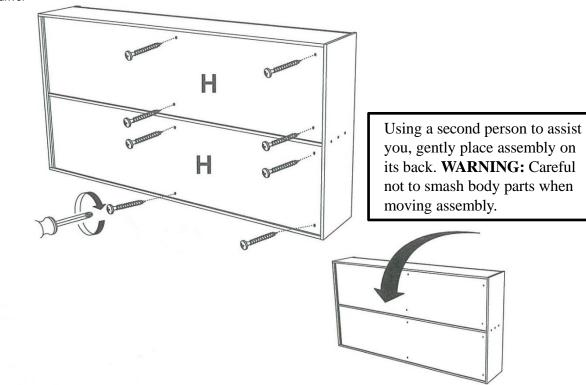


(H-3) Wood Screw x 8



Phillips Screwdriver

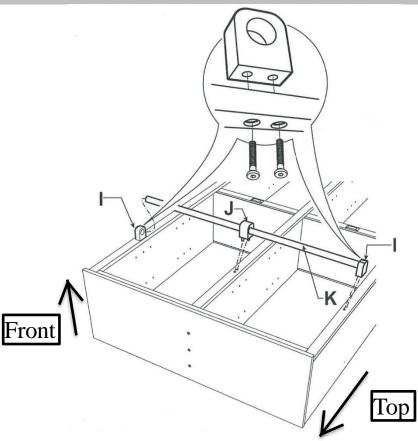
(NOT PROVIDED)



<u>Step 9.1</u>

(H-1) KD. Screw (Short) x 4

(T-1) Hex Wrench x 1

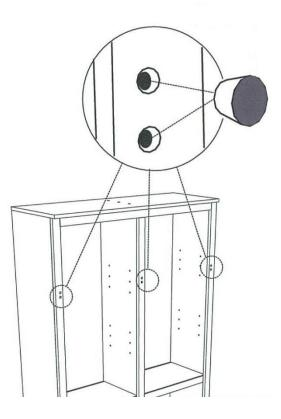


<u>Step 9.2</u>

Using a second person to assist you, carefully turn assembly upright.

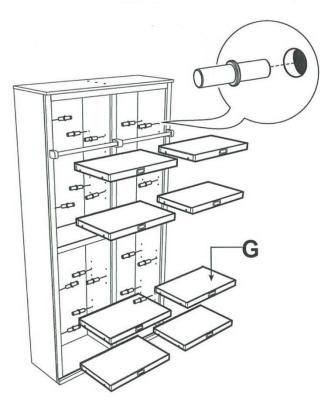
(H-4) Wood Plug x 6

IF METAL BAR IS NOT USED, PLEASE INSERT WOOD PLUGS.



<u>Step 10</u>

(H-5) Metal Shelf Pin x 32



<u>Step 11</u>



LADDER SOLD SEPARATELY

WARNING:

- DO NOT HANG FROM THE METAL BAR, MAY CAUSE SHELVES TO TIP OVER.
- NOT FOR USE BY CHILDREN.
- NOT A STAND ALONE LADDER. INTENDED ONLY FOR USE WITH THE AUGUSTUS LIBRARY SHELVING.
- DO NOT STEP ON TOP RUNG OF LADDER.

Care & Maintenance

• Do not put hot items directly on furniture surface.



• Do not clean furniture with harsh cleansers or polish.



• Do not place furniture in direct sunlight.



• Do not place furniture near heating or cooling vents.



• Do not write on furniture without a padded barrier to protect the surface.



Do not place furniture outside. For indoor use only.



• All products sold at World Market are not for commercial use are intended for residential use only.



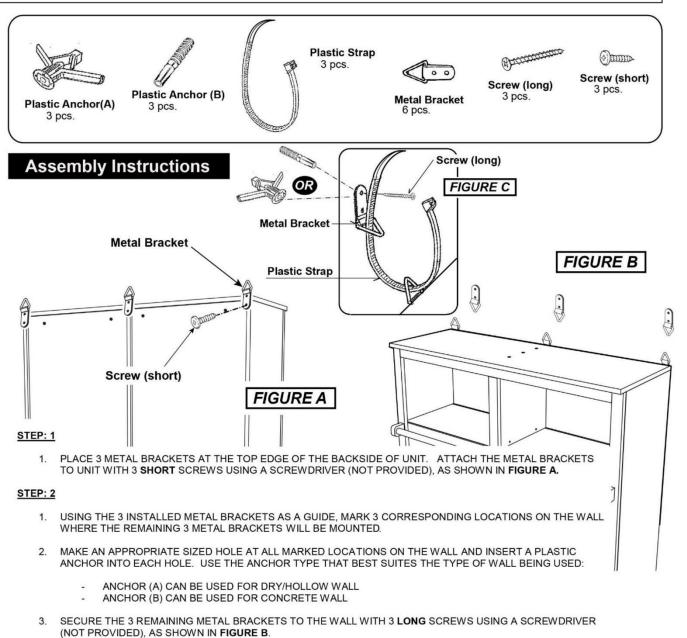
• Dust and pick-up spills using a clean, non-colored, lint-free, dry cloth.





Attention !

Warning - Children may be injured by tipping of furniture and the use of the Anti-Tip Kit is highly recommended. This Anti-Tip Kit is only a deterrent. It is not a substitute for proper adult supervision. Manufacturer and retailer assume no liability for improper installation or excess loads placed on screws, brackets, or straps. When properly installed, this restraint provides protection against unexpected tipping of furniture. This Anti-Tip Kit MUST be installed into the wall using proper mounting hardware. OR into a wall stud using appropriate screws. Position of the Anti-Tip Kit depends on the product and the location of the wall studs. The hardware provided is not a comprehensive solution for all wall types. Be sure to consult a professional or your local hardware store to determine the hardware needed for your specific wall type (plaster, drywall, concrete, etc.).



- THE LONG SCREWS MUST GO INTO THE PLASTIC ANCHORS THAT HAVE BEEN PLACED IN THE WALL.
- 4. THREAD A PLASTIC STRAP THROUGH ONE METAL BRACKET ON THE UNIT AND ITS CORRESPONDING METAL BRACKET ON THE WALL. FASTEN THE PLASTIC STRAP BY SLIDING THE TAPERED END THROUGH THE SQUARE CASE AND PULLING IT PAST THE RATCHET, WHICH WILL PREVENT THE STRAP FROM BEING PULLED BACK.

NOTE:

- THE RESULTING LOOP CAN ONLY BE PULLED TIGHTER, NOT LOOSER.
- THE PLASTIC STRAPS ARE SINGLE-USE DEVICES AND ARE NOT RE-USABLE ONCE FASTENED.
- 5. REPEAT THE SAME PROCESS TO FASTEN THE OTHER PLASTIC STRAPS TO THE REMAINING METAL BRACKETS
- 6. MAKE SURE THAT THE PLASTIC STRAPS ARE SECURELY FASTENED AND ARE PROPERLY CONNECTED TO THE METAL BRACKETS ON THE WALL AND UNIT.

WORLD MARKET. LIMITED ONE-YEAR WARRANTY – Indoor Furniture

For your customer satisfaction, this product carries a LIMITED ONE-YEAR WARRANTY from the date of purchase. This limited warranty only applies to World Market brand furniture, and not to other furniture brands sold on World Market's website.

Where applicable, the limited warranty provides coverage for:

- Manufacturing, Material and Workmanship Defects: Includes defects related to core frame/structure substrates (wood and metal); cracking, splitting, or complete breakage of hardwood, plywood or medium density fiberboard (MDF); cracking, splitting or lifting of wood veneer or laminated top surfaces caused by process failure; broken welds or improperly coated metal frame components (powder coating or painted); fabric or leather material defects including tears, misprints, fraying, crease marks, skip stitches or open seams; support webbing material and sinuous spring defects or damage, including method of attachment to frame; and other component failures that are a direct result of manufacturing or workmanship defects.
- 2. Cushions & Cushions with Enclosed Steel Pocket Coils: Failed or ruptured steel pocket coils enclosed inside of seat cushions, or loss of resiliency from a material breakdown of foam or fiber filling, which should not be confused with softening or settling during normal use.
- 3. **Leather:** Splitting or cracking of leather material. NOTE: The warranty does <u>NOT</u> cover natural hide markings, variations in the leather color or grain due to the authentic natural properties of processed cowhide leather.
- 4. **Bonded Leather or Bi-cast Leather:** Separation of the polyurethane coating, peeling or cracking of the inner layer or at the bonded seam edges (bi-cast straps).
- 5. Furniture Components (Hardware & Mechanisms): Includes defects to pre-installed components or hardware provided to the customer for assembly such as office chair hydraulic lifts, lift mechanisms, metal bases and casters, swivel plate mechanisms; for drawers, metal glides, handles/knobs; for doors, hinges, magnetic latches; and other components such as bent or stripped threaded leg posts and adjustable levelers. For missing, damaged, corroded, or misplaced hardware components such as bolts or washers, please contact Customer Service at: 877-967-5362.

This LIMITED ONE-YEAR WARRANTY does NOT cover:

- 1. Damage due to mishandling during transportation from store or transportation without original protective packaging.
- 2. Abuse, negligence (product misuse) or wear and tear that may result in or from:
 - a. **Wood & Veneer:** Mishandling, exposure to moisture, peeling or discoloration caused by exposure to moisture or excessive sunlight, heat; splintered, dented or nicked panels, legs or component edges or paint/finish blemishes; or treatment with corrosive chemicals (dyes, inks, paints or harsh cleaning products).
 - b. Fabric & Leather (Including Bonded or Bi-Cast Leathers): cuts, punctures, tears, burns, pet damage, or treatment with corrosive chemicals (dyes, inks, paints or harsh cleaning products), exposure to direct sunlight, fire, high heat, water, or any bright light source (natural or artificial) that may cause splitting, peeling or flaking with time.
 - c. Foam (Cushions): Flattening, relaxing or settling/softening of foam components that comes with normal use.
 - d. **Hardware Components:** improper installation or misuse/substitution of hardware components not defined in the Assembly Instructions for the product (if applicable)
- 3. Damage due to environmental exposure to direct sunlight, fire, high heat, water or extreme humidity, any bright light source (natural or artificial), or any environment that the product is not intended for.
- 4. This warranty is applicable for indoor furniture products purchased for residential use only.

For additional information on returns, please visit: <u>https://www.worldmarket.com/category/customer-service/returns.do</u>

All products sold at World Market are NOT FOR COMMERCIAL USE and are intended for residential use only. Products purchased for commercial use will VOID <u>all</u> warranty provisions as listed above.

Any claims under this LIMITED ONE-YEAR WARRANTY are valid and applicable only as to the original purchaser and must be accompanied by proof of purchase. Warranty claims should be submitted to a World Market store or through World Market Customer Service Call Center, Toll Free at 877-967-5362.

For valid warranty claims, World Market will repair or replace the product, or offer a full or partial credit, in the sole discretion of World Market. This LIMITED ONE-YEAR WARRANTY gives you specific legal rights and you may also have other rights which vary from state to state.

(INDOOR FURNITURE 1LW_v1.5_051122)